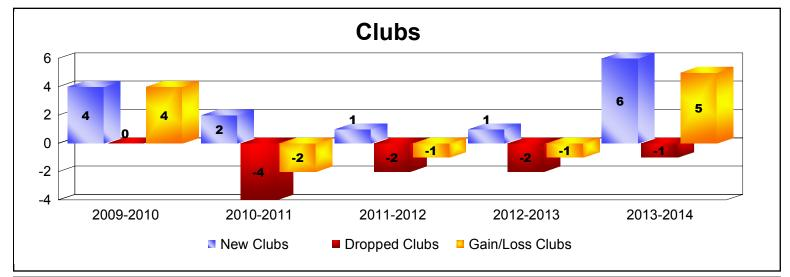
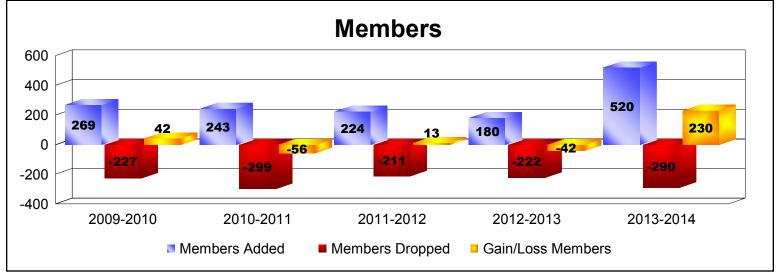
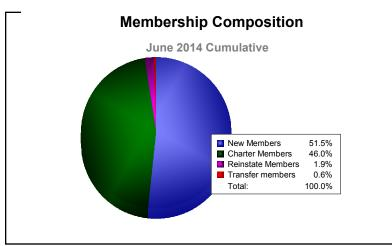
District 4 L2

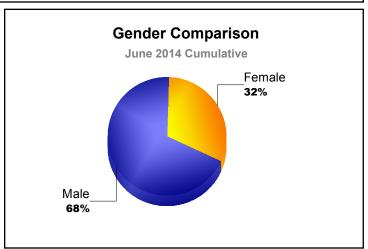
As of June 2014 Cumulative

| Year | New Clubs | Dropped Clubs | Gain/ Loss Clubs | New Members | Charter Members | Reinstate Members | Transfer Members | Total Member Added | Total Members Dropped | Gain/ Loss Members |
|-----------|--------------|------------------|------------------------|----------------|--------------------|----------------------|---------------------|--------------------------|-----------------------------|--------------------------|
| 2009-2010 | 4 | 0 | 4 | 139 | 103 | 18 | 9 | 269 | -227 | 42 |
| 2010-2011 | 2 | -4 | -2 | 186 | 40 | 8 | 9 | 243 | -299 | -56 |
| 2011-2012 | 1 | -2 | -1 | 151 | 37 | 30 | 6 | 224 | -211 | 13 |
| 2012-2013 | 1 | -2 | -1 | 129 | 26 | 19 | 6 | 180 | -222 | -42 |
| 2013-2014 | 6 | -1 | 5 | 268 | 239 | 10 | 3 | 520 | -290 | 230 |
| Average | 3 | -2 | 1 | 175 | 89 | 17 | 7 | 287 | -250 | 37 |









MBR0065 Page 1 of 1 9/2/2014 12:28:20PM